# OXFORD ANDOR

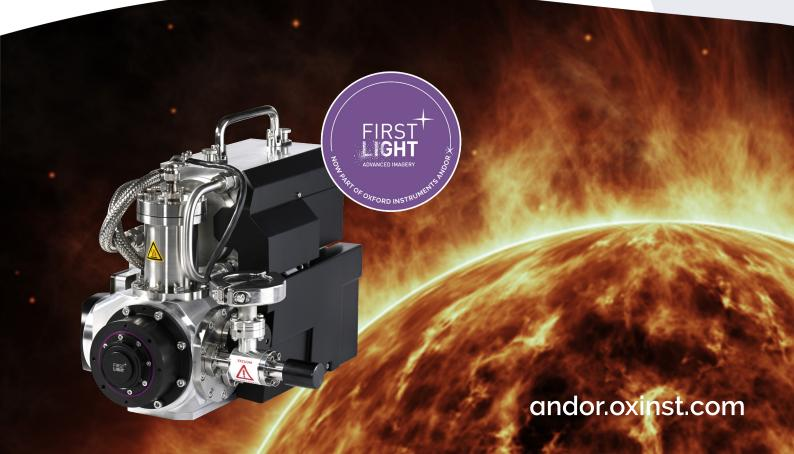
# **C-RED One** Ultra Low Noise Ultra High-Speed SWIR Camera

### **Key Specifications**

- ✓ 320 x 256 e-APD MCT,
- 24 µm pixel pitch
- 🗸 SWIR 0.8 2.43 μm
- $\checkmark$  70% QE, wavelength from 0.9 to 1.7  $\mu m$
- ✓ Up to 3500 fps full frame
- Sub electron readout noise
- Multiple Readout Modes

### **Key Applications**

- Adaptive Optics for Astronomy
- Space Debris Tracking
- Interferometry
- Hyperspectral imaging
- Semiconductor inspection
- Gas monitoring
- Leak detection



## Introducing C-RED One



The discovery of electron initiated avalanche photodiodes (e-APD) using mercury cadmium telluride (MCT) semiconductor materials permitted a significant breakthrough in SWIR imaging. C-RED One uses an unique 320 x 256 pixels HgCdTe e- APD array with 24 µm pixel pitch with a wide spectral response over J, H and K bands, and outstanding cosmetics.

The sensor delivers unprecedented sub-electron readout noise, taking advantage of the e-APD noise free multiplication gain and non-destructive readout ability.

C-RED One is capable of capturing up to 3500 full frames per second, without compromising on sub electron readout noise or very low background. The camera can also capture multiple regions of interest (ROI) readout allowing faster image rate (10's of KHz) while maintaining sub-electron readout noise.

C-RED One offers multiple readout modes :

- ✓ Global reset
- ✓ Rolling reset
- ✓ Single read, CDS or multiple non destructive reads.

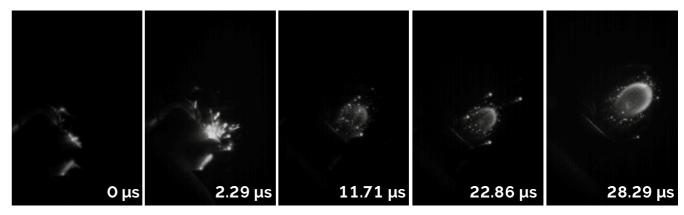
C-RED One is an autonomous system: the sensor is placed in a sealed vacuum environment and cooled down to cryogenic temperature (90 K) using an integrated pulse tube with a high reliability. The vacuum regeneration is managed by the camera.

A vibration control system allows for the reduction of vibrations by x10 is available for integration in highly sensitive systems. C-RED One is opening new opportunities for high sensitivity and high speed SWIR imaging.

## Astronomy

Visible cameras have been used for a very long time in astronomy, and now, Short Wave Infrared (SWIR) cameras are opening the path to new observations and discoveries. Unlike light at visible wavelengths, infrared light is not blocked by interstellar dust.

Astronomers use SWIR cameras to study the J-band (1.1 – 1.4  $\mu$ m), H-band (1.5 – 1.8  $\mu$ m) and K-band (2.0 – 2.4  $\mu$ m). One of the major applications of First Light Imaging's cameras in astronomy is adaptive optics: the active correction loop used to reduce the atmospheric disturbances that cause spatial and temporal distortions.



Lighter spark detection at 3500 FPS full frame. Courtesy of First Light Imaging



Astronomy imaging in the SWIR range. Image of Saturn at 50 ms exposure with C-RED 2. Courtesy of JL Gach, First Light Imaging.

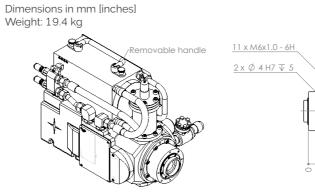
## **Technical Specifications**

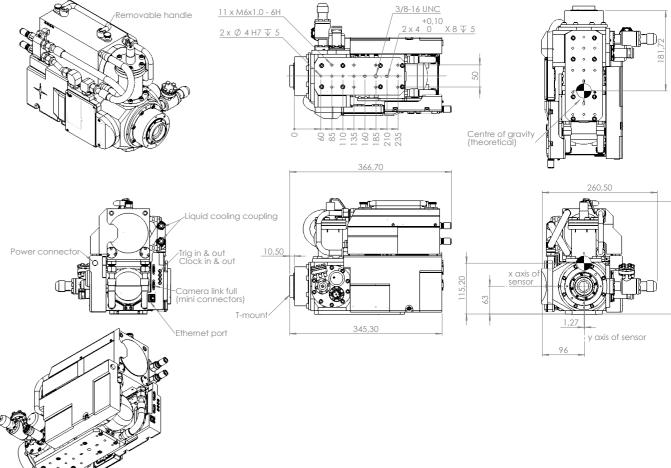
### Specifications•1

C-RED One	Sensor Specifications
3500 fps	Maximum speed Full Frame single readout
<1e-	Readout Noise at 1720 fps CDS readout and gain x50, looking at a black body at a temperature of 90 K
<80 e-/p/s	Dark current looking at a black body at a temperature of 90 K and e-APD gain x10
16 bit	Quantization
80 K	Detector Operating Temperature (No LN <sub>2</sub> )
>60%	Flat Quantum Efficiency from 1.1 $\mu m$ to 2.4 $\mu m$ (J, H, K) at 100 K
<0.1%	Operability due to signal response / pixels with signal <0.8*median at bias of 9 V and integration time of 10 ms
<0.1%	Operability due to CDS noise / pixels with noise <2*median at bias of 9 V and integration time of 10 ms
<1.25	Excess noise Factor F
<1 µm	Pulse tube cooling, vibration imparted to the detector with respect to the front flange of the camera (RMS along each detector axis)

Additional Features	All models	
Optical interface	T-Mount	
Multiple Readout Modes	Global reset Rolling reset Single read, CDS or multiple non destructive reads	
Region of Interest (ROI)	User definable	
PC Interface	Ultra low latency Camera Link® full interface	
Triggering	Clock & Trigger input/output for synchronous operation	
Specialised fittings	Embedded cold blocking filters	
Wavelength sensitivity range & baffle design	H band configuration (0.8 - 1.75 $\mu m$ ) with f/4 baffle K band configuration (0.8 - 2.43 $\mu m$ ) with f/20 baffle	
Operating temperature	80 K	
Software	Graphical User Interface: First Light Vision Software Development Kit: (C, C++, C#, Python, MatLab) / LabVIEW / µManager	
Customer special request	Custom design available upon request, please contact your local sales representative	

## **Product Drawings**





### Quantum Efficiency (QE) Curve



#### Introduction & Applications | Specifications & Product Drawings | Ordering

5

## **Creating The Optimum Product for You**

Step 1.	Select the camera type	
	Description	Code
	C-RED One HKHK f/4: 320 x 256 e-MCT APD camera, 3500 FPS, <1 e- RON, HKHK band configuration, f/4 aperture	PAC-CR1-S320-H4
Camera	C-RED One KK f/20: 320 x 256 e-MCT APD camera, 3500 FPS, <1 e- RON, KK band configuration, f/20 aperture	PAC-CR1-S320-K20
	C-RED One HKHK f/4 with Vibration Controller System: 320 x 256 e-MCT APD camera, 3500 FPS, <1 e- RON, HKHK band configuration, f/4 aperture, with active damping	PAC-CR1-S320-H4-A
Туре	C-RED One KK f/20 with Vibration Controller System: 320 x 256 e-MCT APD camera, 3500 FPS, <1 e- RON, KK band configuration, f/20 aperture, with active damping	PAC-CR1-S320-K20-A

Step 2.	Select the required accessories	
	Description	Order Code
	Cooling pack	PAC-COO-400-R00
	Synchro cables 1 m	ACC-CAB-SYN-000
	Synchro cables 3 m	ACC-CAB-SYN-001
Accessories	Camera Link® cables 5 m	ACC-CAB-CLF-000
ACCESSONES	Camera Link® cables 10 m	ACC-CAB-CLF-001
	Matrix Grabber CL RAD EV 1G CLSF	ACC-GRA-CLF-000

#### Step 3. Software

Software

Your product is provided with the following software options: Graphical User Interface: First Light Vision

Software Development Kit: (C, C++, C#, Python, MatLab) / LabVIEW / µManager

## Meet the Extended Cameras Family

### C-RED 2

Ultra high speed, low noise, short wave infrared camera, able to run at 600 fps with a readout noise under 30 electrons and a very low dark current <600 e-/p/s.

- ✓ Astronomy
- $\checkmark$ Adaptive Optics
- $\checkmark$ Fluorescence microscopy research
- $\checkmark$ Hyperspectral imaging
- $\checkmark$ Low visibility imaging
- Semicon inspection  $\checkmark$
- Quality / production control

#### Read More

### C-RED 3

Specially designed for short exposure times applications, C-RED 3 is a very compact high speed VGA uncooled camera for short wave infrared (SWIR) imaging.

- ✓ Free space optical communications
- Semiconductor inspection  $\checkmark$
- Quality/production control  $\checkmark$
- Adaptive optics  $\checkmark$
- Laser beam profiling  $\checkmark$
- $\checkmark$ Welding
- Hyperspectral imaging  $\checkmark$
- Thermography

#### Read More

## C-RED 2 ER

C-RED 2 ER 1.9  $\mu m$  and 2.2  $\mu m$ are high speed extended InGaAs cameras for eSWIR imaging.

- Astronomy  $\checkmark$
- $\checkmark$ Adaptive Optics
- $\checkmark$ Life Sciences / Research
- $\checkmark$ Surveillance and Safety
- $\checkmark$ Long range imaging
- Hyper/Multispectral imaging  $\checkmark$
- Quality/Production control

#### Read More

## C-RED 2 Lite

C-RED 2 Lite is the stabilized version of C-RED 2, able to run at 600 fps with 30 e- readout noise.



- ✓ Free space optics
- Laser communications  $\checkmark$
- Quantitative spectral imaging  $\checkmark$
- Hyper/multispectral imaging  $\checkmark$
- $\checkmark$ Thermography
- $\checkmark$ Additive manufacturing
- $\checkmark$ Non destructive inspection
- Laser beam profiling  $\checkmark$

#### Read More

# OXFORD ANDOR

## Order Today

Need more information? At Andor we are committed to finding the correct solution for you. With a dedicated team of technical advisors, we are able to offer you one-to-one guidance and technical support on all Andor products. For a full listing of our local sales offices, please see: andor.oxinst.com/contact

#### Our regional headquarters are:

#### Europe

Belfast, Northern Ireland Phone +44 (28) 9023 7126 Fax +44 (28) 9031 0792

#### **North America**

Concord, MA, USA Phone +1 (860) 290 9211 Fax +1 (860) 290 9566

#### Japan

Tokyo Phone +81 (3) 6744 4703 Fax +81 (3) 3446 8320

#### China

Beijing | Shanghai | Guangzhou Phone +86 (400) 678 0609 Fax +86 (10) 5884 7901



Items shipped with your camera: Camera (model as ordered) Power supply 1x Quick coupling set (cooling connectors) 2x Synchro cables

#### **Minimum Computer Requirements:**

RAM: 8 GB minimum Processor: Intel® Core™ i5 or higher Screen resolution: at least 1920 x 1080 See system requirements for more information.

#### **Operating and Storage Conditions**

- Detector operating Temperature: 80K
- Operating temperature (environment): 0 to +25°C
- Relative Humidity: 5 to 80%
  Storage Temperature: -10 to +35°C
- Storage Temperature: -10 to +35°C
  Storage humidity: 3 to 100% without condensation
- Power Requirements
- Camera 24 V DC
- Power supply 100-240 VAC, 50 Hz/60 Hz
- Max. power consumption: 700 W 2

#### Footnotes: Specifications are subject to change without notice

- 1. Average values observed.
  - A 700 W power supply is required to manage peak consumption, the average consumption is ~ 300 W during cooling and ~ 70 W to keep the sensor cold.

