

iKon-M/L SO Series

OPEN-FRONT CCDs


DIRECT DETECTION IMAGING

Key Specifications

- 1 MP or large area 4.2 MP sensors
- Peak QE up to 95% (soft x-ray region
- High resolution 13x13 or 13.5x13.5 µm pixels
- TE-cooling down to -100°C
- Readout noise as low as 2.9 e⁻
- Labview and EPICS compatibility



- ✓ VUV/EUV/XUV Imaging
- ✓ X-Ray Imaging
- ✓ X-Ray Microscopy
- ✓ X-Ray Diffraction (XRD)
- ✓ X-Ray Plasma Imaging
- ✓ X-Ray source characterization
- ✓ X-Ray Phase Contrast Imaging
- ✓ X-Ray Tomography
- High Harmonic Generation (HHG)
- Crystallography





INTRODUCING IKON-M & -L SO

High Resolution, High Sensitivity and High Dynamic Range 'Direct' Detection

Andor's iKon series offers outstanding sensitivity performance through a combination of > 95% QE back-illuminated sensors, low noise readout electronics and industry-leading, maintenance-free deep TE-cooling down to -100°C. It features high resolution 1 and 4.2 Megapixel large area sensor options (with 13 and 13.5 μ m pixels respectively) for simultaneous high dynamic range and high spatial resolution imaging in the VUV and soft x-ray range.

A convenient 16-point, knife-edge sealed 6" rotatable CF-152 flange provides a robust and highly-effective seal to any compatible vacuum chamber interface. The iKon-M and -L also offer a USB2 interface and Labview or EPICS compatibility for seamless integration into complex setups.

Meet the Family







| | iKon-M SO | iKon-L SO | iKon-XL SO* |
|--|--|--|---|
| Sensor Cooling Peak QE Read Noise Pixel Well Depth Frame Rate Mounting | 1 MP (13 µm pixels) -100°C TE cooling >95% Down to 2.9 e⁻ Up to 100 000 e⁻ 4.4 fps DN100CF / 6" CF / CF-152 rotatable flange and knife-edge | 4.2 MP (13.5 µm pixels) -100°C TE cooling >95% Down to 2.9 e⁻ Up to 150 000 e⁻ 0.953 fps DN100CF / 6" CF / CF-152 flange and knife-edge | 16.8 MP (15 μm pixels) -75°C TE cooling >95% Down to 2.1 e⁻ Up to 350 000 e⁻ Up to 0.5 fps (full frame) DN160CF / 8" CF / CF-203 rotatable flange and knife-edge |





27.6 x 27.6 mm



61.4 x 61.7 mm

Above: Comparison of the sensor size of the iKon family (actual size).

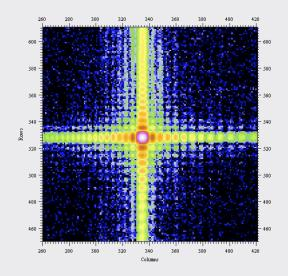
^{*} For more information about the iKon XL platform, please go to www.andor.com/scientific-cameras/high-energy-detection



FEATURES & BENEFITS

| Feature | Benefit |
|---|---|
| Open-front end | DN100CF / 6" CF / CF-152 flange and knife-edge sealing provided as standard for direct interfacing to vacuum chambers (rotatable design for iKon-M models). |
| 1 MP and 4.2 MP sensor options | Choice of acquisition speed or large field-of-view to best match experimental needs. |
| 13 x 13 and 13.5 x 13.5 μm pixel size options | Ideal balance of dynamic range and resolution, on-head binning to extend dynamic range. |
| Peak QE up to 95% | High photon collection efficiency for maximising signal-to-noise ratios. 'Enhanced' process back-illuminated sensor options for increased QE in the soft x-ray range. |
| Thermo-electric cooling down to -100°C | Efficiently minimizes dark current noise for acquisitions requiring longer sensor exposure time, obtain better signal-to-noise ratios faster. |
| Low noise readout down to 2.9 e | Intelligent low-noise electronics offer the most 'silent' system noise. |
| Up to 5 MHz pixel readout speed | Slow readout for low noise and best SNR performance, faster speed for studying dynamic processes and 5 MHz focusing mode. |
| USB 2.0 interface | Built-in robust plug and play interface as standard. |
| Cropped sensor mode | Tracking stability to ensure all readout circuits experience same temperature and operating conditions. |
| Enhanced baseline clamp | Slower readout for lowest noise, faster speeds for more rapid readout and focusing. |
| Windows, Linux & Labview | Andor's user-friendly SDK supports both Windows and Linux OS. LabView VI package available. |
| Integrated in EPICS | Seamless integration and operation at EPICS-based particle accelerators. |
| Filter and filter holders options | Accommodate beryllium (or aluminium) windows with thickness down to 200 μ m for removal of unwanted lower energy radiations (< 2 keV). Ø45.5 mm supported for iKon-M and Ø60 mm for iKon-L. |
| Open-front to standalone converter options | Provides maximum flexibility – camera can attach directly to a vacuum chamber, or be used as standalone with a beryllium filter. |

iKon-M & -L SO Application Images



X-Ray diffraction pattern of the Synchrotron Soleil, France obtained with a iKon-M SO. *Courtesy of Vincent Jacques*.



XRD Powder diffraction image obtained with an iKon-L SO. Courtesy of NASA AMES, USA



TECHNICAL DATA

System Specifications *2

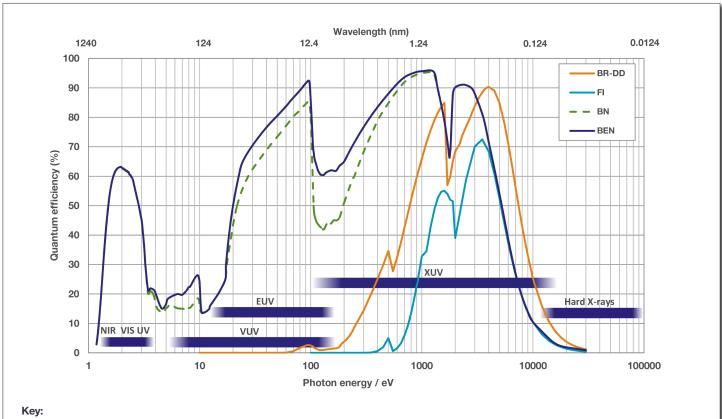
| | iKon-M SO | iKon- | L SO | |
|--|--|--|------|--|
| Sensor Options | BN: Back-illuminated CCD, uncoated NEW BEN: Back-illuminated CCD, enhanced process, uncoated FI: Front-illuminated CCD BR-DD: Back-illuminated CCD, deep-depletion | | | |
| Pixels*3 | 1024 x 1024 | 2048 x 2048 | | |
| Pixel size | 13 x 13 μm | 13.5 x 13.5 μm | | |
| Image area | 13.3 x 13.3 mm with 100% fill factor | 27.6 x 27.6 mm with 100% fill factor | | |
| Minimum temperatures*4 Air cooled Coolant recirculator Coolant chiller coolant @10°C 0.75l/min | -80°C -95°C -100°C | 4-stage cooler 5-stage cooler -70°C -80°C -75°C -95°C -80°C -100°C | | |
| Blemish specification | Grade 1 sensor from supplier. Camera blemishes as defined by Andor Grade A www.andor.com/learning-academy/ccd-blemishes-and-non-uniformities-black-pixels-and-hot-pixels-on-a-ccd-sensor | | | |

Advanced Performance Specifications *2

| riavariosa i sireminarios ope | iKon-M SO iKon-L SO | | | | | |
|--|--|---------------------------|--|-----------------------------|---------------------------------------|-----------------------------|
| Peak QE *5 | >95% (BN/BEN), >90% (BR-DD) | | | | | |
| Active area pixel well depth (typical) | BN/BEN/BR-DD/FI 150,000 e ⁻ | | BN/BEN/FI 100,000 e ⁻ | | BR-DD 150,000e ⁻ | |
| Output node capacity | 250,0 | 000 e ⁻ | | 1,000, | 000 e- | |
| Pixel readout rates | | 0.05, 1, 3 | and 5 MHz | | | |
| Read Noise (e ⁻) | BN/BEN | BR-DD | BN/ | BEN | BR- | DD |
| | | | High Sensitivity | High Capacity | High Sensitivity | High Capacity |
| 0.05 MHz 1 MHz 3 MHz 5 MHz | 2.9 6.6 11.6 18.0 | 3.3 6.2 9.2 13.6 | 2.9 7.0 11.7 31.5 | 8.7 22.2 40.2 70.3 | 4.3 6.8 11.7 34.1 | 9.5 21.8 36.3 69.4 |
| Dark Current, e ⁻ /pixel/sec * ⁶ @ -70°C @ -80°C @ -100°C | 0.0016 0.0004 0.0001 | 0.066 0.0151 0.0008 | 0.0016 | | 151 | |
| Frame rate (full frame) | 4.4 fps 0.953 fps | | | | | |
| Linearity •7 | Better than 99% | | | | | |
| Digitization | 16-bit (all speeds) | | | | | |
| Mounting flange | DN100CF / 6" CF / CF-152 | | | | | |
| Maximum bake-out temperature | | +5 | 5°C | | | |
| Vacuum compatibility | >10 ⁻⁸ millibar | | | | | |



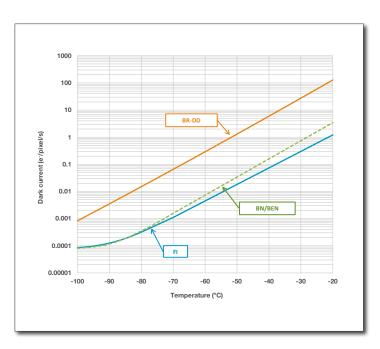
Quantum Efficiency Curves⁻⁶



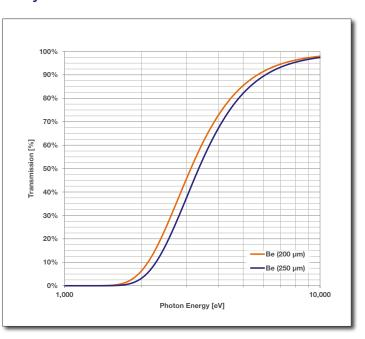
VUV: Vacuum Ultraviolet, **EUV**: Extreme Ultraviolet, **XUV**: Extreme Ultraviolet (X-Ray)

For more information about Andor solutions for 'indirect' detection please go to www.andor.com/scientific-cameras/high-energy-detection

Dark Current



Beryllium Window Transmission





Frame Rates*

iKon-M SO

| 50 kHz Precision photometry mode | | | | | | |
|----------------------------------|---|-----|-----|-----|--|--|
| Binning | Binning Full Frame 512 x 512 256 x 256 128 x 12 | | | | | |
| 1 x 1 | 0.04 | 0.1 | 0.2 | 0.4 | | |
| 2 x 2 | 0.2 | 0.2 | 0.4 | 0.8 | | |
| 4 x 4 | 0.6 | 0.6 | 0.9 | 1.5 | | |
| 8 x 8 | 2.0 | 1.2 | 1.7 | 2.8 | | |
| 16 x 16 | 5.1 | 2.3 | 3.2 | 5.0 | | |

| | 3 MHz | | | | | |
|---------|------------|-----------|-----------|-----------|--|--|
| Binning | Full Frame | 512 x 512 | 256 x 256 | 128 x 128 | | |
| 1 x 1 | 2.6 | 5.2 | 10.0 | 18.6 | | |
| 2 x 2 | 6.3 | 10.9 | 19.3 | 33.2 | | |
| 4 x 4 | 13.4 | 20.9 | 34.2 | 53.5 | | |
| 8 x 8 | 25.1 | 36.3 | 54.4 | 76.5 | | |
| 16 x 16 | 41.5 | 56.1 | 76.5 | 97 1 | | |

| | 1 MHz | | | | | |
|---------|------------|-----------|-----------|-----------|--|--|
| Binning | Full Frame | 512 x 512 | 256 x 256 | 128 x 128 | | |
| 1 x 1 | 0.9 | 1.8 | 3.5 | 6.9 | | |
| 2 x 2 | 2.9 | 4.3 | 7.5 | 13.5 | | |
| 4 x 4 | 7.9 | 9.4 | 14.8 | 24.6 | | |
| 8 x 8 | 18.0 | 18.2 | 26.6 | 40.7 | | |
| 16 x 16 | 33.4 | 31.6 | 43.0 | 59.8 | | |

| | 5 MHz Visualization mode ^{*9} | | | | | | |
|---------|--|------|------|-------|--|--|--|
| Binning | Full Frame 512 x 512 256 x 256 128 x 126 | | | | | | |
| 1 x 1 | 4.4 | 8.5 | 16.0 | 28.8 | | | |
| 2 x 2 | 8.4 | 15.9 | 28.5 | 47.6 | | | |
| 4 x 4 | 15.6 | 28.1 | 47.0 | 70.8 | | | |
| 8 x 8 | 27.3 | 45.8 | 69.4 | 93.5 | | | |
| 16 x 16 | 43.6 | 66.9 | 91.2 | 111.5 | | | |

iKon-L SO

| 50 kHz Precision photometry mode | | | | | | |
|----------------------------------|----------------------------------|-------|-------|--|--|--|
| Binning | Full Frame 1024 x 1024 512 x 512 | | | | | |
| 1 x 1 | 0.011 | 0.023 | 0.046 | | | |
| 2 x 2 | 0.04 | 0.059 | 0.102 | | | |
| 4 x 4 | 0.155 | 0.138 | 0.213 | | | |
| 8 x 8 | 0.482 | 0.293 | 0.42 | | | |
| 16 x 16 | 1.166 | 0.572 | 0.78 | | | |

| 3 MHz | | | | | |
|---------|------------|-------------|-----------|--|--|
| Binning | Full Frame | 1024 x 1024 | 512 x 512 | | |
| 1 x 1 | 0.607 | 1.157 | 2.115 | | |
| 2 x 2 | 1.294 | 2.175 | 3.588 | | |
| 4 x 4 | 2.305 | 3.545 | 5.326 | | |
| 8 x 8 | 3.463 | 5.017 | 6.953 | | |
| 16 x 16 | 4.496 | 6.27 | 8.18 | | |

| 1 MHz | | | | | | |
|---------|------------|-------------|-----------|--|--|--|
| Binning | Full Frame | 1024 x 1024 | 512 x 512 | | | |
| 1 x 1 | 0.221 | 0.433 | 0.835 | | | |
| 2 x 2 | 0.662 | 0.993 | 1.67 | | | |
| 4 x 4 | 1.594 | 1.947 | 2.951 | | | |
| 8 x 8 | 2.912 | 3.266 | 4.571 | | | |
| 16 x 16 | 4.152 | 4.71 | 6.204 | | | |

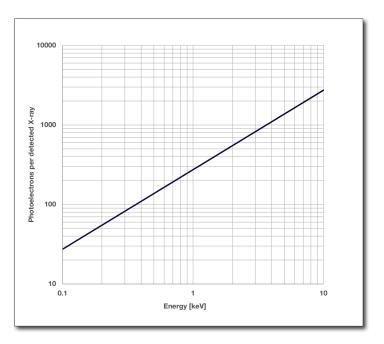
| 5 MHz Visualization mode ^{*9} | | | | | |
|--|------------|-------------|-----------|--|--|
| Binning | Full Frame | 1024 x 1024 | 512 x 512 | | |
| 1 x 1 | 0.953 | 1.771 | 3.1 | | |
| 2 x 2 | 1.655 | 2.922 | 4.733 | | |
| 4 x 4 | 2.619 | 4.329 | 6.424 | | |
| 8 x 8 | 3.697 | 5.7 | 7.822 | | |
| 16 x 16 | 4.654 | 6.776 | 8.777 | | |



Typical Set-up

Vacuum Chamber Flange e.g. CF203 Software CD PC USB Cable iKon-M/L-SO CCD Power Supply (iKon-L only) Power Supply Cable

Photoelectrons vs Incident X-rays ***



Best Practice Guidelines

Condensation

- It is strongly advised that the camera should not be used in a condensing atmosphere.
- If used in a condensing atmosphere the sensor MUST be protected and the use of a cold finger is strongly recommended.

Contamination & Damage

- When not in use, the sensor chamber should be covered and sealed.
- Due to the exposed nature of the sensor, extreme care should be taken with the camera, as damage can easily occur through mishandling or by contamination
- If the sensor becomes contaminated, due to accident or misuse, please contact Andor immediately for advice on cleaning.

Vacuum Operations

- Ensure that the vacuum environment to which the camera is fitted is free of water vapour and other contaminants.
- · Care should also be taken to control pressure change, as sudden pressure changes can potentially cause damage to the sensor assembly.

Vacuum Units Equivalences

| Various Basina | Pressure Range | | | | |
|-----------------------|---|--|---|--|--|
| Vacuum Regime | mBar | bar | pascal (Pa) | Torr | |
| Atmospheric pressure | 1.013x10 ⁺³ | 1.013 | 1.013x10 ⁺⁵ | 7.6x10 ⁺² | |
| High vacuum | 1x10 ⁻³ to 1x10 ⁻⁹ | 1x10 ⁻⁶ to 1x10 ⁻¹² | 1x10 ⁻¹ to 1x10 ⁻⁷ | 7.5x10 ⁻⁴ to 7.5x10 ⁻¹⁰ | |
| Ultra high vacuum | 1x10 ⁻⁹ to 1x10 ⁻¹² | 1x10 ⁻¹² to 1x10 ⁻¹⁵ | 1x10 ⁻⁷ to 1x10 ⁻¹⁰ | 7.5x10 ⁻¹⁰ to 7.5x10 ⁻¹³ | |
| Extremely high vacuum | <1x10 ⁻¹² | <1x10 ⁻¹⁵ | <1x10 ⁻¹⁰ | <1x10 ⁻¹³ | |



Please refer to the Andor Technical Note: *Open-front camera flanges* for further details.



CREATING THE OPTIMUM PRODUCT FOR YOU

iKon-LSO

DO936N- MOZ - BEN

iKon-M SO



Step 1. Choose the flange hole type (iKon-L)



Type

| Description | Code |
|----------------------------------|------|
| Imperial thread (5/16 UNC) | I |
| No thread (ø 8 mm through hole)* | 0 |
| Metric thread (M8) | M |

* Please contact your Andor representative for further details about this option. M8 or 5/16 UNC nut required behind flange to secure bolt from vacuum chamber.

Refer also to Mechanical Drawings on page 9.

Step 2. Choose the cooling option (iKon-L)



| Description | Code |
|---|------|
| 4-stage peltier cooling (Air cooled: -70°C, Coolant recirculator: -75°C, Coolant chiller, coolant @ 10°C, 0.75 l/min: -80°C) | w |
| 5-stage peltier cooling (Air cooled: -80°C, Coolant recirculator: -95°C, Coolant chiller, coolant @ 10°C, 0.75 l/min: -100°C) | Z |

Step 3. Choose the sensor type option

| | Description | Code |
|----------------|---|-------|
| Sensor Type | Back Illuminated CCD, with no AR coating | #BN |
| | Back Illuminated CCD, no AR coating, enhanced soft X-Ray WE | BEN |
| | Back Illuminated deep-depletion CCD | BR-DD |
| | Front Illuminated CCD | #FI |

Step 4. Select the required accessories and adapters



| Description | Order Code |
|---|---|
| Re-circulator for enhanced cooling performance | XW-RECR |
| Oasis 160 Ultra compact chiller unit | ACC-XW-CHIL-160 |
| USB Extender: Icron USB 2.0 Ranger 2201 (100 m) - EU/UK/US | ACC-USBX-EU ACC-USBX-UK ACC-USBX-US |
| Optional filter holder for iKon-L only (supplied as standard for iKon-M) | SO-FILTER-MNT-IKONL |
| Copper gasket for DN100CF / 6 " CF open-front camera knife-edge vacuum seal | ACC-FLG-SO-GSKT-CU |
| Beryllium filter for iKon-M, Ø45.5 mm, 250 µm thick | ACC-OPT-02839 |
| Beryllium filter for iKon-L, Ø60.0 mm, 250 μm thick | ACC-OPT-03838 |
| SO-SY adapter for iKon-M, Ø45.5 mm filter | FLG-SO-SY-CONVERT-45 |
| SO-SY adapter for iKon-L, Ø60 mm filter | FLG-SO-SY-CONVERT-60 |

Step 5. Select the required software



Software

The iKon-M and L SO require at least one of the following software options:

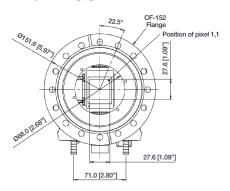
Solis Imaging A 32-bit and fully 64-bit enabled application for Windows (7, 8 and 10) offering rich functionality for data acquisition and processing. AndorBasic provides macro language control of data acquisition, processing, display and export.

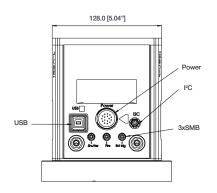
Andor SDK A software development kit that allows you to control the Andor range of cameras from your own application. Available as 32 and 64-bit libraries for Windows (7, 8 and 10), compatible with C/C++, C#, Delphi, VB6, VB.NET, LabVIEW and Matlab. Linux SDK compatible with C/C++.

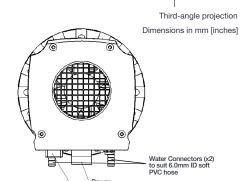


MECHANICAL DRAWINGS

iKon-LSO

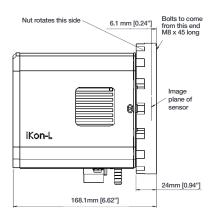






Attachment options:



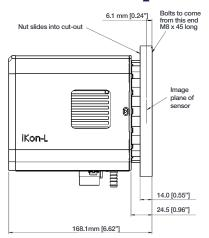




Variation: no thread, non-captive nuts

Please contact your Andor representative for further details about this option

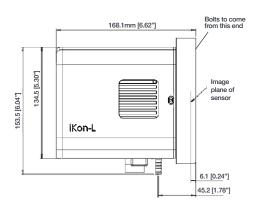
e.g. D0936N-00Z-#BN-9QJ



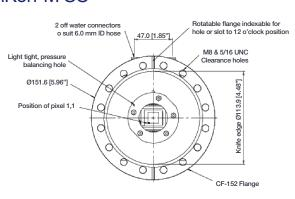


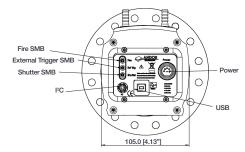
USB



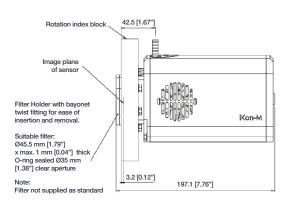


iKon-M SO





Note: Please contact us for further information on attachment options



Connecting to the iKon-M & -L SO

Camera Control: Connector type: USB 2.0

TTL / Logic: Connector type: SMB, provided with SMB - BNC cable Fire (Output), External Trigger (Input), Shutter (Output)

 $\mbox{l}^2\mbox{C}$ connector: Compatible with Fischer SC102A054-130 Shutter (TTL), $\mbox{l}^2\mbox{C}$ Clock, $\mbox{l}^2\mbox{C}$ Data, +5 Vdc, Ground

Minimum cable clearance required at bottom of camera: 90 mm





ORDER TODAY

Need more information? At Andor we are committed to finding the correct solution for you. With a dedicated team of technical advisors, we are able to offer you one-to-one guidance and technical support on all Andor products. For a full listing of our regional sales offices, please see: andor.com/contact

Our regional headquarters are:

Europe

Belfast, Northern Ireland Phone +44 (28) 9023 7126 Fax +44 (28) 9031 0792

North America

Concord, MA, USA Phone +1 (860) 290 9211 Fax +1 (860) 290 9566

Japan Tokyo

Phone +81 (3) 6732 8968 Fax +81 (3) 6732 8939

China

Beijing

Phone +86 (10) 8271 9066 Fax +86 (10) 8271 9055

Items shipped with your camera:

- 1 x 2 m BNC SMB connection cable
- 1 x 3 m USB 2.0 cable Type A Type B
- 1 x Power supply with mains cable (iKon-M)
- 2 x Power supplies with associated cables (iKon-L)
- 1 x CD containing Andor user guides
- 1 x Individual system performance booklet
- 1 x Protective cover plate
- 4 x Fixing screws for cover plate *11

Footnotes: Specifications are subject to change without notice

- IMPORTANT Due to the sensor being exposed to environments outside of Andor's control there is no
 warranty on the sensor. For full details of Andor's Warranty Policy please refer to our webpage at
 www.andor.com/contact_us/support_request/. For key information on handling precautions for SO/HO open
 front end systems, please refer to the best practice guidelines on page 7. Note permanent damage can easily
 occur due to misuse.
- 2. Figures are typical unless otherwise stated.
- 3. Edge pixels may exhibit a partial response.
- 4. Stabilized cooling temperatures are given for slowest readout speed. Use of faster readout speeds (in order to achieve faster frame rates) may require a higher cooling temperature to be selected. Specified minimum air cooled temperature assumes ambient temperature of 25°C. Specified minimum temperature with coolant assumes coolant temperature of 10°C. All cooling performance can be compromised by the environment to which the sensor is exposed.
- 5. Quantum efficiency as supplied by the sensor manufacturer.
- 6. Dark current measurement is averaged over the CCD area excluding any regions of blemishes.
- Linearity is measured from a plot of counts vs exposure time under constant photon flux up to the saturation point of the system.
- Typical binning or array size combinations. All measurements are made with 4.25 µs (iKon-M), and 38.55 µs (iKon-L) vertical shift speed. It also assumes internal trigger mode of operation and minimum exposure time.
- 9. 5 MHz is for focusing/visualization mode only.
- 10. The graph shows photoelectrons generated as a function of photon energy of incident X-ray.
- 11. Fixing screws for mounting the flange to a vacuum chamber are not included.



Minimum Computer Requirements

- 3.0 GHz single core or 2.4 GHz multi core processor
- 2 GB RAM
- 100 MB free hard disc to install software (at least 1GB recommended for data spooling)
- USB 2.0 High Speed Host Controller capable of sustained rate of 40 MB/s
- Windows (7, 8 and 10) or Linux

Weight (approx)

- iKon-M SO: 4.9 kg [10 lb 13 oz]
- iKon-L SO: 5.5 kg [12 lb 2 oz]

Operating & Storage Conditions

- Operating Temperature: 0°C to 30°C ambient
- Relative Humidity: < 70% (non-condensing)
- Storage Temperature: -25°C to 50°C
- Maximum Bakeout: Temperature +55°C

Power Requirements

- 100 240 VAC, 50 60 HzPower Consumption:
- iKon-M 48W max iKon-L with 4 stage cooler (W) 60W max iKon-L with 5 stage cooler (Z) 120W max

























Windows is a registered trademark of Microsoft Corporation. Labview is a registered trademark of National Instruments. Matlab is a registered trademark of The MathWorks Inc. EPICS support in 16-bit mode only.

iKonSOSeries SS 1116 R1