

iDus 401 Series

Workhorse laboratory and OEM CCD platform

Key Specifications

- Peak QE up to 95%
- ✓ TE cooling down to -100°C
- ✓ Ultravac[™] technology
- 26 x 26 µm pixels
- Low NIR etaloning options
- ✓ USB 2.0 connection
- Fringe suppression technology

Key Applications

- 🗸 Raman
- Fluorescence
- ✓ Luminescence
- Photoluminescence
- Absorption/Transmission/Reflection
- Micro-spectroscopy
- Non-linear spectroscopy (SFG/SHG)



andor.oxinst.com

Introducing iDus 401 Series

The USB 2.0-based iDus series is a compact, yet feature-rich platform suitable for demanding spectroscopy applications such as low-light UV/NIR Photoluminescence or Raman spectroscopy, as well as day-to-day routine laboratory operation and integration into industry-grade systems.



Features and Benefits

Feature	Benefit
Peak QE up to 95%	Visible-optimized 'BVF' & infrared-optimized 'BR-DD' model
Fringe suppression technology as standard	Fringing greatly eliminated (Deep-Depletion) or minimized (Back-Thinned 'BVF')
TE cooling down to -100°C	Critical for elimination of dark current detection limit - no inconvenience associated with LN_{2}
Ultravac™•1	Critical for sustained vacuum integrity and to maintain unequalled cooling and QE performance, year after year
Single UV-grade fused silica window	Best UV-NIR throughput performance, specific AR coating and wedge options available
26 x 26 µm pixels	Optimized format for high dynamic range and resolution
Software-selectable pre-amplifier gain	Choice of best SNR performance or dynamic range at the touch of a button
USB 2.0 connection	Ideal for laptop operation Seamless operation alongside USB-based Kymera and Shamrock spectrographs
Solis software for Spectroscopy	Comprehensive, user-friendly interface for simultaneous detector & spectrograph control
Software Development Kit (SDK)	Ease of control integration into complex setups: Matlab, Labview, Visual Basic or C/C++
Integrated in EPICS	Platform is fully integrated into the EPICS control software

Applications Guide	DV 401 FI	DV 401 BVF	DU 401 FI	DU 401 BVF	DU 401 BR-DD
Absorption/Transmittance/Reflection	0	0	0	•	0
Fluorescence & Luminescence	0	0	0	•	0
NIR Spectroscopy			0		•
Raman Spectroscopy (244 – 488 nm)	0	0		•	
Raman Spectroscopy (514, 532, 633 nm)	0	0	0	•	
Raman Spectroscopy (785, 830 nm)	0		0		•
o = Suitable • = Optimum					

Key Specifications^{•2}

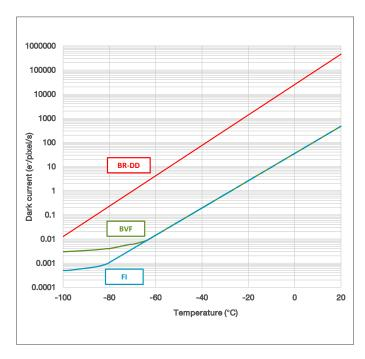
Model number	DV401A	DU401A	DU401A BR-DD		
Sensor options	 BVF: Back Illuminated CCD, Vis-optimized and anti- fringing FI: Front Illuminated CCD 	 BVF: Back Illuminated CCD, Vis-optimized and anti- fringing FI: Front Illuminated CCD 	• BR-DD: Back Illuminated CCD, Deep Depletion with anti- fringing Optimum sensor for Near IR applications		
Active pixels•3		1024 x 127			
Pixel size	26 x 26 μm				
Image area	26.6 x 3.3 mm with 100% fill factor				
Minimum temperatures ^{•4} Air cooled Coolant recirculator Coolant chiller, coolant @ 10°C, 0.751/min	-55°C -65°C -70°C	-80°C -95°C -100°C	-80°C -95°C -100°C		
Max spectra per second•5	88 (10 row crop mode), 81 (Full Vertical Bin)				
System window type	BVF, FI sensors: UV-grade fused silica, 'Broadband VUV-NIR', unwedged BR-DD sensor: UV-grade fused silica, 'VIS-NIR enhanced', wedged (Various AR coatings & MgF2 options available)				
Blemish specifications	Grade 1 sensor from supplier. Camera blemishes as defined by Andor Grade A See technical article: <u>CCD blemishes and non uniformities black pixels and hot pixels on a ccd sensor</u>				

Advanced Specifications •2

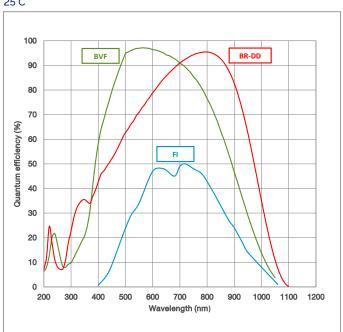
Dark current, e-/pixel/sec @ max cooling									
FI		0.0035			0.0005			-	
BVF		0.006			0.003			-	
BR-DD		-			-			0.013	
Register well depth				1,	000,000 e-				
Read noise (e-)•6	33 kHz	50 kHz	100 kHz	33 kHz	50 kHz	100 kHz	33 kHz	50 kHz	100 kHz
FI: Typ (Max)	3 (5)	4 (6)	9 (12)	3 (5)	4 (6)	9 (12)	-	-	-
BVF: Typ (Max)	7 (8)	10 (12)	12 (15)	7 (8)	10 (12)	12 (15)	-	-	-
BR-DD: Typ (Max)	-	-	-	-	-	-	5 (6)	6 (8)	10 (15)
Sensitivity (e-/count)	33 kHz	50 kHz	100 kHz	33 kHz	50 kHz	100 kHz	33 kHz	50 kHz	100 kHz
High Dynamic Range mode	2	3.5	14	2.5	3.5	16	2.5	4.5	18.2
High Sensitivity mode	-	2.5	9	-	2.5	11	-	2.7	12
Linearity ^{•7}	Better than 99%								
Digitization	16 bit								
Vertical clock speed ^{•8}	8, 16, 32, 64 µs (software selectable)								

3

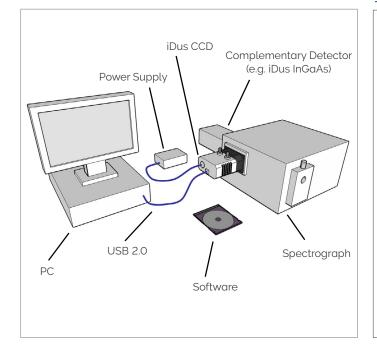
Dark Current •9



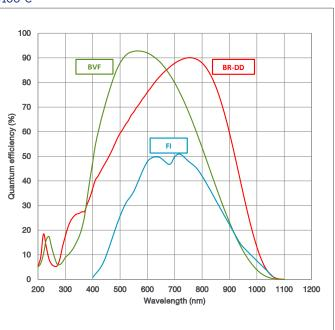
Quantum Efficiency Curves •10



Typical Setup



Quantum Efficiency Curves •10



4

Creating the Optimum Product for you

1000

Example shown					
Step 1.	Choose the cooling option		Step 2.	Choose the sensor type option	n
Step	Description	Code		Description	Code
	Standard cooling: (Air cooled : -55°C, Coolant recirculator: -65°C, Coolant chiller.			Front Illuminated CCD	FI
Cooling	coolant @ 10°C, 0.75 l/min: -70°C) (not a valid option with the BR-DD model)	DV	ссь Sensor	Back-Illuminated CCD, Vis-optimized with anti-fringing	BVF
Cooling	Deep cooling: (Air cooled: -80°C, Coolant recirculator: -95°C, Coolant chiller, coolant @	DU	Туре	Back-Illuminated, Deep Depletion CCD with anti-fringing	BR-DD
	10°C, 0.75 l/min∷ -100°C)				

Step 3. Select an alternative camera window (optional)



The standard window has been selected to satisfy most applications. However, other options are available. The alternative camera window code must be specified at time of ordering.

To view and select other window options please refer to the 'Camera Windows Supplementary Specification Sheet' which gives the transmission characteristics, product codes and procedure for entering the order. Further detailed information on the windows can be found in the Technical note - 'Camera Windows: Optimizing for Different Spectral Regions'.

Step 4. Select the required accessories and adapters

0000	Description	Order Code
(0)	Coolant re-circulator for enhanced cooling performance	XW-RECR
00	Oasis 160 Ultra Compact Chiller Unit (tubing to be ordered separately)	ACC-XW-CHIL-160
Accessories & Adapters	6 mm tubing options for ACC-XW-CHIL-160 (2x2.5 m or 2x5 m lengths)	ACC-6MM-TUBING-2X2.5/ ACC-6MM-TUBING-2X5M
	C-mount lens adaptor	ACC-LM-C
	F-mount lens adaptor	ACC-LM-NIKON-F
	Nikon F-mount lens adaptor with shutter	LMS-NIKON-F-NS25B
	Shutter Driver for NS25B Bistable Shutter (not needed for Kymera/Shamrock spectrographs)	ACC-SD-VED24
	Bistable Shutter, Standalone (not needed for Kymera/Shamrock spectrographs)	ACC-SHT-NS25B

Spectrograph Compatibility

The iDus series is fully compatible with Andor's Kymera and Shamrock spectrographs (163 - 750 nm focal lengths). Spectrograph mounting flanges and software control are available for a wide variety of third party spectrographs including McPherson (including 1 m and greater focal length option), JY/Horiba (excluding USB models), PI/Acton, Chromex/Bruker, Oriel/Newport, Photon Design, Dongwoo, Bentham, Solar TII and others.

Select the required software Step 5.

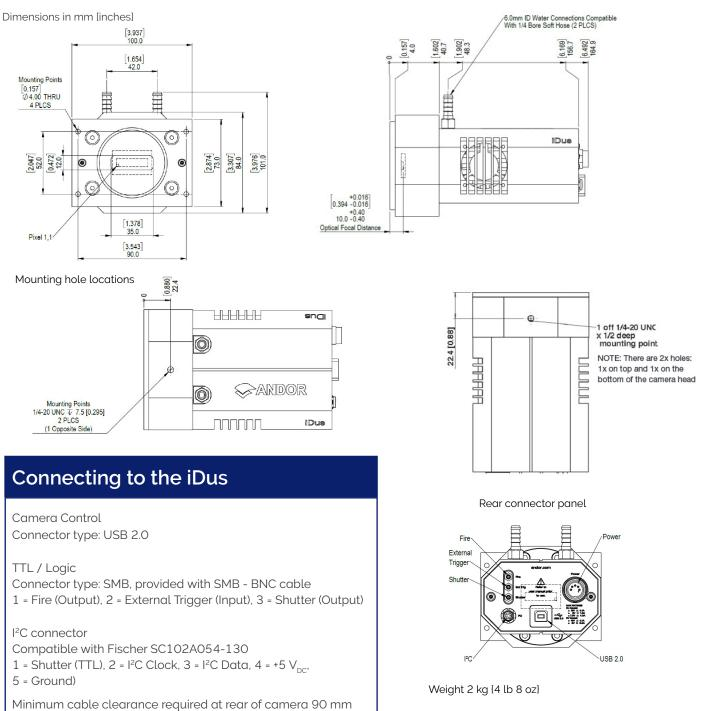


The iDus requires at least one of the following software options:

Solis for Spectroscopy A 32-bit and fully 64-bit enabled application for Windows (8, 8.1 and 10) offering rich functionality for data acquisition and processing. AndorBasic provides macro language control of data acquisition, processing, display and export. Control of Andor Kymera and Shamrock spectrographs and a very wide range of third party spectrographs is also available, see list in step 4 above.

Andor SDK A software development kit that allows you to control the Andor range of cameras from your own application. Available as 32/64-bit libraries for Windows (8, 8.1 and 10) and Linux. Compatible with C/C++, C#, Delphi, VB.NET, LabVIEW and Matlab.

Product Drawings



Have you found what you are looking for?

Need a larger sensor? The iDus 420 series is similar to the 401 series with 26.6 x 6.6 mm format and 1024 x 255 pixels.

Need to work further into the NIR? The <u>iDus InGaAs</u> series, with up to 1024 pixel linear array with transmission to 2.2 µm.

Need a faster or more sensitive CCD? The <u>Newton series</u> offers over 1,600 spectra per second and EM technology.

Need more UV sensitivity? The <u>iDus 420</u> series is similar to the 401 series with a range of UV optimized sensors.

Need a customized version? Please contact us to discuss our Customer Special Request options.

The iDus series combines seamlessly with Andor's research grade Kymera and Shamrock Czerny-Turner spectrographs.



Our Cameras for Spectroscopy

Spectroscopy-based diagnostics in the fields of Material Science, Chemistry, Life Science or Fundamental Physics & Optics rely on the capture and analysis of optical and chemical signatures with a high degree of precision.

Andor's range of detectors offer a wide range of sensitivity, time-resolution and sensor formats to best suit specific experimental conditions from UV to SWIR, nanosecond to hours time resolution, high photon flux to single photon with super dynamic range and resolution.

High Sensitivity & Dynamic Range



ns to $\boldsymbol{\mu}s$ Time-Resolution



- ✓ Nanosecond gating
- ✓ High sensitivity down to single photon
- ✓ On-head DDG with ps accuracy

iStar CCD & sCMOS

- ✓ Long exposure
- High sensitivity UV-SWIR
- Large pixel well depths
- High resolution matrix

iDus CCD & InGaAs | Newton CCD & EM

kHz Spectral Rates





- ✓ µs to ms time-resolution
- High sensitivity down to single photon
- High resolution matrix

Newton CCD & EMCCD | iXon EMCCD | Zyla sCMOS | Marana sCMOS

Extended Multi-fibre Spectroscopy



- Large area sensors
- ✓ Ultrafast sCMOS and EMCCD options
- High sensitivity down to single photon

iKon-M CCD | iXon EMCCD | Zyla sCMOS | Marana sCMOS | iStar CCD & sCMOS

Learn more about our detector range here.



Learn more about our spectrograph solutions here.



Order Today

Need more information? At Andor we are committed to finding the correct solution for you. With a dedicated team of technical advisors, we are able to offer you oneto-one guidance and technical support on all Andor products. For a full listing of our local sales offices, please see: andor.com/contact

Our regional headquarters are:

Europe

Belfast, Northern Ireland Phone +44 (28) 9023 7126 Fax +44 (28) 9031 0792

North America

Concord, MA, USA Phone +1 (860) 290 9211 Fax +1 (860) 290 9566

Japan

Tokyo Phone +81 (3) 6732 8968 Fax +81 (3) 6732 8939

China

Beijing Phone +86 (10) 5884 7900 Fax +86 (10) 5884 7901



Footnotes: Specifications are subject to change without notice

- Assembled in a state-of-the-art facility, Andor's UltraVac™ vacuum process combines a permanent hermetic vacuum seal (no o-rings), with a stringent protocol and proprietary materials to minimize outgassing. Outgassing is the release of trapped gases that would otherwise degrade cooling performance and potentially cause sensor failure.
- Figures are typical unless otherwise stated.
- Edge pixels may exhibit a partial response.
- Minimum temperatures listed are typical values with ambient temperature of 25°C. 4.
- Based on a Horizontal Pixel Readout of 100 kHz and a vertical pixel shift of 8 µs.
- System Readout Noise is for the entire system. It is a combination of CCD readout noise and A/D noise Measurement is for Single Pixel readout with the CCD at a temperature of -50°C (BR-DD models tested at -80°C) and minimum exposure time under dark conditions. Noise is measured at the highest available pre-amplifier gain for each speed.
- Linearity is measured from a plot of counts vs exposure time under constant photon flux up to the saturation point of the system.
- 8 Vertical speeds are software selectable. All sensors are designed to give optimum Charge Transfer Efficiency (CTE) at 16 µs vertical pixel shift, some decrease in CTE may be observed at faster shift speeds
- 9. The graph shows typical dark current level as a function of temperature. The dark current measurement is averaged over the CCD area excluding any regions of blemishes. 10. Quantum efficiency of the sensor as supplied by the sensor manufacturer.

Items shipped with your spectrograph:

1x 2m BNC - SMB conection cable 1x 3m USB 2.0 cable Type A to Type B 1x Set of hex keys (7/64" & 3/32")

- 1x Power supply with mains cable
- 1x Electronic copy of user guides 1x Individual system performance booklet
- 1x Electronic copy of Solis software or SDK (if ordered)

Regulatory Compliance

Compliant with the requirements of the EU EMC and LVD Directives, compliant with the international EMC and safety standards IEC 61326-1 and IEC 61010-1.

Minimum Computer Requirements:

- 3.0 GHz single core or 2.4 GHz multi core
- processor 2 GB RAM

FPICS 무무

uManager

- 100 MB free hard disc to install software (at
- . least 1 GB recommended for data spooling)

Windows is a registered trademark of Microsoft Corporation.

Labview is a registered trademark of National Instruments.

- USB 2.0 High Speed Host Controller capable of sustained rate of 40 MB/s
- Windows (8, 8,1 and 10)

Linux



Operating and Storage Conditions Operating Temperature: 0°C to 30°C ambient

100 - 240 VAC, 50 - 60 Hz Power consumption: 42 W (max)

Power Requirements

- Relative Humidity: < 70% (non-condensing) Storage Temperature: -25°C to 50°C

Matlab is a registered trademark of The MathWorks Inc.