

iDus 416 Series Workhorse laboratory and OEM CCD

platform for NIR Spectroscopy

Key Specifications

- Low dark current deep-depletion
- ✓ Peak NIR QE up to 95%
- ✓ Ultravac[™] technology
- ✓ 30 mm wide sensor
- Low NIR etaloning options
- Fringe suppression technology
- ✓ TE cooling down to -95°C

Key Applications

- 🗸 Raman
- ✓ Fluorescence
- ✓ Luminescence
- Photoluminescence
- Absorption/Transmission/Reflection
- ✓ Micro-spectroscopy
- Non-linear spectroscopy (SFG/SHG)



andor.oxinst.com

Introducing iDus 416 Series

Andor's new iDus 416 platform boasts a unique combination of very low dark noise and very high QE, offering unrivalled sensitivity in the near-infrared. This makes it the ideal detector for NIR Raman and Photoluminescence, reducing greatly acquisition times and removing the need for inconvenient LN₂ cooling.



Features and Benefits

Feature	Benefit
Low dark current	10x better than Back-Illuminated Deep-Depletion NIMO sensors, best SNR in the NIR
Peak QE up to 95%	Best detection capability in the NIR
15 µm pixels	Ideal for high resolution spectroscopy
30 mm wide sensor	Superior simultaneous band-pass capture
Fringe suppression technology as standard	Optical etalonning virtually eliminated
TE cooling down to -95°C	Critical for elimination of dark current detection limit - no inconvenience associated with LN_{2}
Ultravac™•1	Critical for sustained vacuum integrity and to maintain unequalled cooling and QE performance year after year
USB 2.0 connection	Ideal for laptop operation Seamless operation alongside USB-based Shamrock spectrograph family
Compact and rugged platform	Ideal for OEM integration & laboratory setups
Solis software for Spectroscopy	Comprehensive, user-friendly interface for simultaneous detector & spectrograph control
Software Development Kit (SDK)	Ease of control integration into complex setups: Matlab, Labview, Visual Basic or C/C++

Applications Guide	DV 416	DU 416
Absorption/Transmittance/Reflection (VIS-NIR)	0	•
Fluorescence & Photoluminescence (VIS-NIR)	0	•
Raman Spectroscopy (488, 514, 532, 633, 785, 830 nm)	0	•
Plasmonics	0	•

o = Suitable

• = Optimum

Key Specifications •2

Model number	All Models DX416A-LDC-DD		
Sensor options	LDC-DD: Back-Illuminated CCD, Deep-Depletion with anti-fringing, low dark current		
Active pixels •3	2000 × 256		
Pixel size	15 x 15 μm		
Image area	30 x 3.8 mm with 100% fill factor		
Minimum temperatures ^{•4} Air cooled Coolant recirculator Coolant chiller, coolant @ 10 °C, 0.75 l/min	DV416A-LDC-DD -55°C -65°C -70°C	DU416A-LDC-DD -80°C -90°C -95°C	
Dark Current e ⁻ /pixel/sec @ max cooling	DV416A-LDC-DD 0.025	DU416A-LDC-DD 0.0006	
Max spectra per second •5	30 (Full Vertical Binning)		
System window type	Fused silica window, 'VIS-NIR Enhanced', wedged (AR coated on both sides, optimized at 900 nm) Other broadband UV-NIR options available on request.		
Blemish specifications	Grade 1 sensor from supplier. Camera blemishes as defined by Andor Grade A See technical article: <u>CCD blemishes and non uniformities black pixels and hot pixels on a ccd sensor</u>		

Advanced Specifications •2

Image well depth		150,000 e-	
Register well depth		300,000 e-	
Read noise (e ⁻) • ⁶	33 kHz 4	50 kHz 4.5	100 kHz 5
Sensitivity (e ⁻ /count) Pre-amplifier Gain PAG 0 Pre-amplifier Gain PAG 1	33 kHz 0.7 -	50 kHz 1.5 0.85	100 kHz 5.0 3.4
Linearity •7		Better than 99%	
Digitization	16 bit		
Vertical clock speed •8	32 and 64 µs (software selectable)		

Have you found what you are looking for?

Need a larger sensor for multi-track spectroscopy? The <u>iDus 420</u> series is available with 26.6 x 6.6 mm format and 1024 x 255 pixels.

Need to work further into the NIR? The <u>iDus InGaAs</u> series, with up to 1024 pixel linear array with transmission to 2.2 µm.

Need a faster or more sensitive CCD? The <u>Newton</u> series offers over 1,600 spectra per second and EM technology.

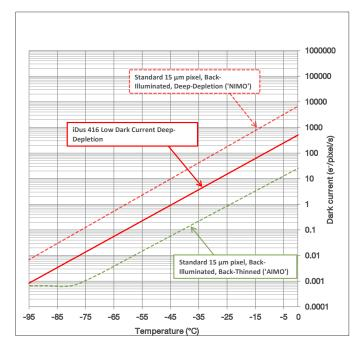
Need more UV sensitivity? The iDus 420 offers a range of UV optimized sensors.

Need a customized version? Please contact us to discuss our Customer Special Request options.

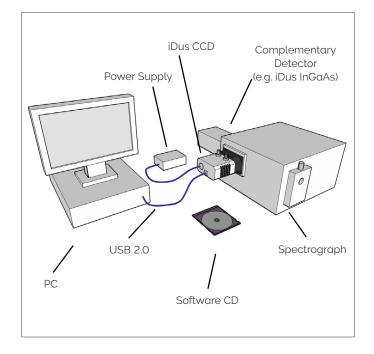
The iDus series combines seamlessly with Andor's research grade Kymera and Shamrock Czerny-Turner spectrographs.



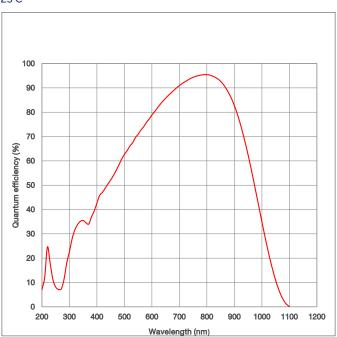
Dark Current •9



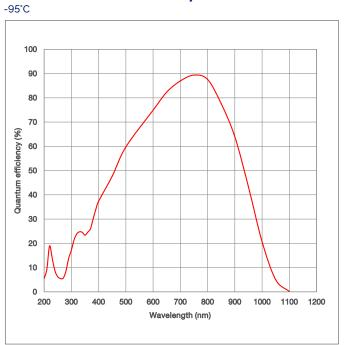
Typical Setup



Quantum Efficiency Curves •10



Quantum Efficiency Curves •10



Customizable & Flexible

For industrial applications, the iDus 416 offers various levels of customization based around the following:

- Lockable USB
- Alternative water connections (90 degrees)
- Chassis mounting options
- Please contact us to discuss your specific requirements.

Creating the Optimum Product for you





Step 1. Choose the cooling option

21cb	Description	Code
	Standard cooling: (Air cooled : -55°C, Coolant recirculator: -65°C, Coolant chiller, coolant @ 10°C, 0.75 l/min: -70°C)	DV
	Deep cooling: (Air cooled: -80°C, Coolant recirculator: -90°C, Coolant chiller, coolant @ 10°C, 0.75 l/min: : -95°C)	DU
Cooling		

Step 2. Select an alternative camera window (optional)



The standard window has been selected to satisfy most applications. However, other options are available. The alternative camera window code must be specified at time of ordering. To view and select other window options please refer to the '<u>Camera Windows Supplementary Specification Sheet</u>' which gives the transmission characteristics, product codes and procedure for entering the order. Further detailed information on the windows

can be found in the Technical note - 'Camera Windows: Optimizing for Different Spectral Regions'.

Camera Window

Step 3. Select the required accessories and adapters

Accessories & Adapters	Description	Order Code
	Coolant re-circulator for enhanced cooling performance	XW-RECR
	Oasis 160 Ultra Compact Chiller Unit (tubing to be ordered separately)	ACC-XW-CHIL-160
	6 mm tubing options for ACC-XW-CHIL-160 (2x2.5 m or 2x5 m lengths)	ACC-6MM-TUBING-2X2.5/ ACC-6MM-TUBING-2X5M
	C-mount lens adaptor	ACC-LM-C
	F-mount lens adaptor	ACC-LM-NIKON-F
	Nikon F-mount lens adaptor with shutter	LMS-NIKON-F-NS25B
	Shutter Driver for NS25B Bistable Shutter (not needed for Kymera/Shamrock spectrographs)	ACC-SD-VED24
	Bistable Shutter, Standalone (not needed for Kymera/Shamrock spectrographs)	ACC-SHT-NS25B

Spectrograph Compatibility

The iDus series is fully compatible with Andor's Kymera and Shamrock spectrographs (163 - 750 nm focal lengths). Spectrograph mounting flanges and software control are available for a wide variety of third party spectrographs including McPherson (including 1 m and greater focal length option), JY/Horiba (excluding USB models), PI/Acton, Chromex/Bruker, Oriel/Newport, Photon Design, Dongwoo, Bentham, Solar TII and others

Step 4. Select the required software



The iDus requires at least one of the following software options:

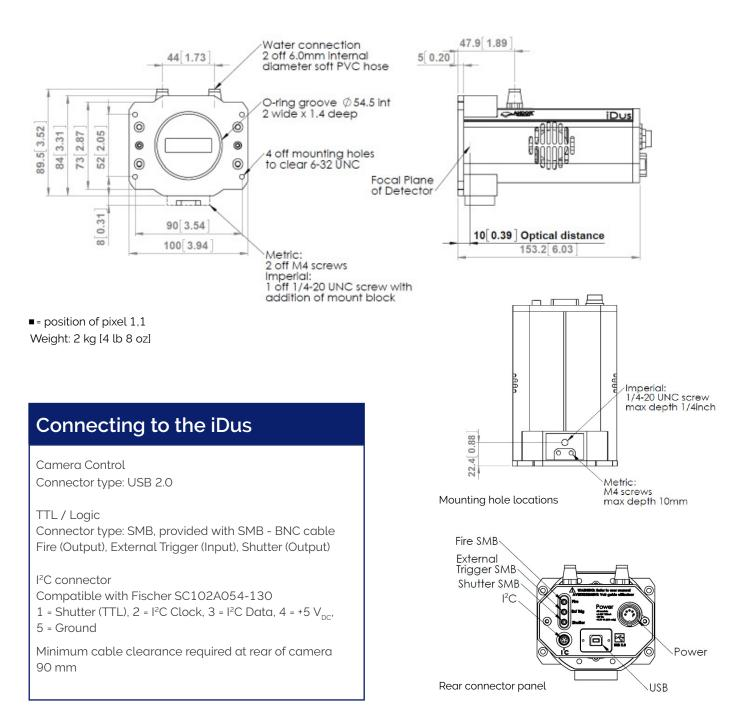
Solis for Spectroscopy A 32-bit and fully 64-bit enabled application for Windows (8, 8.1 and 10) offering rich functionality for data acquisition and processing. AndorBasic provides macro language control of data acquisition, processing, display and export. Control of Andor Kymera and Shamrock spectrographs and a very wide range of third party spectrographs is also available, see list in step 4 above.

Andor SDK A software development kit that allows you to control the Andor range of cameras from your own application. Available as 32/64-bit libraries for Windows (8, 8.1 and 10) and Linux. Compatible with C/C++, C#, Delphi, VB.NET, LabVIEW and Matlab.

5

Product Drawings

Dimensions in mm [inches]



Our Cameras for Spectroscopy

Spectroscopy-based diagnostics in the fields of Material Science, Chemistry, Life Science or Fundamental Physics & Optics rely on the capture and analysis of optical and chemical signatures with a high degree of precision.

Andor's range of detectors offer a wide range of sensitivity, time-resolution and sensor formats to best suit specific experimental conditions from UV to SWIR, nanosecond to hours time resolution, high photon flux to single photon with super dynamic range and resolution.

High Sensitivity & Dynamic Range



ns to $\boldsymbol{\mu}s$ Time-Resolution



- ✓ Nanosecond gating
- ✓ High sensitivity down to single photon
- ✓ On-head DDG with ps accuracy

iStar CCD & sCMOS

- ✓ Long exposure
- High sensitivity UV-SWIR
- Large pixel well depths
- High resolution matrix

iDus CCD & InGaAs | Newton CCD & EM

kHz Spectral Rates





- ✓ µs to ms time-resolution
- High sensitivity down to single photon
- High resolution matrix

Newton CCD & EMCCD | iXon EMCCD | Zyla sCMOS | Marana sCMOS

Extended Multi-fibre Spectroscopy



- Large area sensors
- ✓ Ultrafast sCMOS and EMCCD options
- High sensitivity down to single photon

iKon-M CCD | iXon EMCCD | Zyla sCMOS | Marana sCMOS | iStar CCD & sCMOS

Learn more about our detector range here.



Learn more about our spectrograph solutions here.



ANDOR

Order Today

Need more information? At Andor we are committed to finding the correct solution for you. With a dedicated team of technical advisors, we are able to offer you oneto-one guidance and technical support on all Andor products. For a full listing of our local sales offices, please see: andor.com/contact

Our regional headquarters are:

Europe

Belfast, Northern Ireland Phone +44 (28) 9023 7126 Fax +44 (28) 9031 0792

North America

Concord, MA, USA Phone +1 (860) 290 9211 Fax +1 (860) 290 9566

Japan

Tokyo Phone +81 (3) 6732 8968 Fax +81 (3) 6732 8939

China

Beijing Phone +86 (10) 5884 7900 Fax +86 (10) 5884 7901



Footnotes: Specifications are subject to change without notice

- Assembled in a state-of-the-art facility, Andor's UltraVac™ vacuum process combines a permanent hermetic vacuum seal (no o-rings), with a stringent protocol and proprietary materials to minimize outgassing. Outgassing is the release of trapped gases that would otherwise degrade cooling performance and potentially cause sensor failure.
- 2. Figures are typical unless otherwise stated.
- Edge pixels may exhibit a partial response.
- Minimum temperatures listed are typical values with ambient temperature of 25°C. 4.
- Based on a Horizontal Pixel Readout of 100 kHz and a vertical pixel shift of 32 µs. Readout Noise is for the entire system. It is a combination of CCD readout noise and A/D noise. Measurement is for Single Pixel readout with the CCD at a temperature of -50°C and minimum exposure time under dark
- conditions. Noise is measured at the highest available pre-amplifier gain for each speed. Linearity is measured from a plot of counts vs exposure time under constant photon flux up to the saturation point 7 of the system.
- 8. Vertical speeds are software selectable, and designed to give optimum Charge Transfer Efficiency (CTE) at 32 μ s
- vertical pixel shift, some decrease in CTE may be observed at faster shift speeds. 9. The graph shows typical dark current level as a function of temperature. The dark current measurement is averaged over the CCD area excluding any regions of blemishes. The 'BR-DD NIMO' and 'BV' dark current curves
- are shown for comparison purposes only, and have been scaled to account for pixel size differences between the iDus 401 and iDus 416 sensors.

10.Quantum efficiency of the sensor as supplied by the sensor manufacturer.

Items shipped with your camera:

- 1x 2 m BNC SMB conection cable
- 1x 3 m USB 2.0 cable Type A to Type B 1x Set of hex keys (7/64" & 3/32") 1x Power supply with mains cable
- 1x Quick Start guide
- 1x Electronic copy of user guides
- 1x Individual system performance booklet 1x Electronic copy of Solis software or SDK (if ordered)

Regulatory Compliance

Compliant with the requirements of the EU EMC and LVD Directives, compliant with the international EMC and safety standards IEC 61326-1 and IEC 61010-1.

Minimum Computer Requirements:

3.0 GHz single core or 2.4 GHz multi core

processor 2 GB RAM

FPICS 무무

Ċ,

- 100 MB free hard disc to install software (at least 1 GB recommended for data spooling)
- USB 2.0 High Speed Host Controller capable of sustained rate of 40 MB/s
- Windows (8, 8,1 and 10)

Linux



Operating and Storage Conditions

- 100 240 VAC, 50 60 Hz
 - Power consumption: 42 W (max)

uManager

Windows is a registered trademark of Microsoft Corporation. Labview is a registered trademark of National Instruments. Matlab is a registered trademark of The MathWorks Inc.

SiDus416SS 0721 R1



- Relative Humidity: < 70% (non-condensing)
- Storage Temperature: -25°C to 50°C