

iDus 420 Series

Workhorse laboratory and OEM CCD platform

Key Specifications

- ✓ Peak QE up to 95%
- ✓ TE cooling down to -100°C
- ✓ Ultravac[™] technology
- ✓ 26 x 26 µm pixels
- ✓ Low NIR etaloning options
- ✓ USB 2.0 connection
- ✓ Fringe suppression technology

Key Applications

- ✓ Raman
- ✓ Fluorescence
- ✓ Luminescence
- ✓ Photoluminescence
- ✓ Absorption/Transmission/Reflection
- ✓ Micro-spectroscopy
- ✓ Non-linear spectroscopy (SFG/SHG)



Introducing iDus 420 Series

The USB2.0-based iDus series is a compact, yet feature-rich platform suitable for demanding spectroscopy applications such as low-light UV/NIR Photoluminescence or Raman spectroscopy, as well as day-to-day routine laboratory operation and integration into industry-grade systems.



Features and Benefits

Feature	Benefit
Peak QE up to 95%	Visible-optimized 'BV', infrared-optimized 'BR-DD' and broadband UV-NIR 'BEX2-DD' model
Fringe suppression technology (BR-DD models)	Fringing greatly reduced on Deep-Depletion option
Extended range dual-AR option	Superior UV-NIR broadband QE
TE cooling down to -100°C	Critical for elimination of dark current detection limit - no inconvenience associated with ${\rm LN_2}$
Ultravac ^{™ •1}	Critical for sustained vacuum integrity and to maintain unequalled cooling and QE performance, year after year
Single UV-grade fused silica window	Best UV-NIR throughput performance, specific AR coating and wedge options available
USB 2.0 connection	Ideal for laptop operation Seamless operation alongside USB-based Shamrock spectograph family
26 x 26 μm pixels	Optimized pixel format for high dynamic range and resolution
Software-selectable pre-amplifier gain	Choice of best SNR performance or dynamic range at the touch of a button
Compact and rugged platform	Ideal for OEM integration & laboratory setups
Solis software for Spectroscopy	Comprehensive, user-friendly interface for simultaneous detector & spectrograph control
Software Development Kit (SDK)	Ease of control integration into complex setups: Matlab, Labview, Visual Basic or C/C++
Integrated in EPICS	Platform is fully integrated into the EPICS control software

Applications Guide	BU / BU2 models	BVF models	BR-DD models	BEX2-DD models	OE models
Absorption/Transmittance/Reflection	0	•	0	0	0
Fluorescence & Luminescence	0	•	0	0	0
NIR Spectroscopy			•	0	0
Raman Spectroscopy (244 – 488 nm)	•	0			0
Raman Spectroscopy (514, 531, 633 nm)	0	•	0	0	0
Raman Spectroscopy (785, 830 nm)			•	0	0
UV-VIS-NIR Broadband Spectroscopy				•	0

o = Suitable

^{• =} Optimum

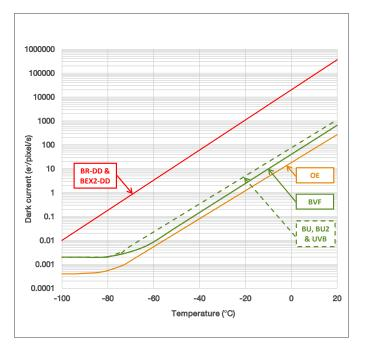
Key Specifications •2

Model number	DV420A	DU420A	DU420A Bx-DD		
Sensor options	BU: Back Illuminated CCD, UV-Enhanced, 350 nm optimized BU2: Back Illuminated CCD, UV-Enhanced, 250 nm optimized BVF: Back Illuminated CCD, VIS optimized with anti-fringing OE: Open Electrode CCD	BU: Back Illuminated CCD, UV-Enhanced, 350 nm optimized BU2: Back Illuminated CCD, UV-Enhanced, 250 nm optimized BVF: Back Illuminated CCD, VIS optimized with antifringing OE: Open Electrode CCD	 BR-DD: Back Illuminated, Deep Depletion CCD with anti-fringing BEX2-DD: Back Illuminated, Deep Depletion CCD with anti-fringing, extended range dual AR coating 		
Active pixels ●3	1024 x 2	1024 x 256			
Pixel size	26 x 26 µm				
Image area	26.6 x 6.6 mm with 100% fill factor				
Minimum temperatures •4 Air cooled Coolant recirculator Coolant chiller, coolant @ 10 °C, 0.75 l/min	-55°C -65°C -70°C	-80°C -95°C -100°C	-80°C -95°C -100°C		
Max spectra per second •5	88 (10 rows crop mode), 75 (Full Vertical Bin), 65 (Open Electrode, Full Vertical Bin)				
System window type	BVF, FI, UV, UVB, OE sensors: UV-grade fused silica, 'Broadband VUV-NIR', unwedged BR-DD sensor: UV-grade fused silica, 'VIS-NIR enhanced', wedged BEX2-DD sensor: UV-grade fused silica, 'Broadband VUV-NIR', wedged (Various AR coatings & MgF ₂ options available)				
Blemish specifications	Grade 1 sensor from supplier. Camera blemishes as defined by Andor Grade A See technical article: CCD blemishes and non uniformities black pixels and hot pixels on a ccd sensor				

Advanced Specifications •2

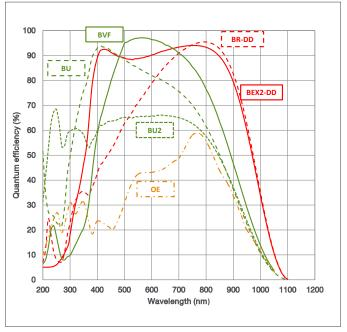
Dark current, e /pixel/sec @ max cooling OE BU / BU2 BVF Bx-DD		0.0014 0.05 0.03			0.0004 0.002 0.002			- - - 0.008	
Register well depth	1,000,000 e-								
Read noise (e ⁻) •6	33 kHz	50 kHz	100 kHz	33 kHz	50 kHz	100 kHz	33 kHz	50 kHz	100 kHz
OE: Typ (Max) BU, BU2, BVF: Typ (Max) BEX2-DD, BR-DD: Typ (Max)	4 (6) 6 (8) -	4 (6) 7 (9) -	9 (11) 10 (12) -	4 (6) 6 (8) -	4 (6) 7 (9) -	9 (11) 10 (12) -	- - 4 (6)	- - 5 (7)	- - 10 (13)
Sensitivity (e ⁻ /count) High Dynamic Range mode High Sensitivity mode	33kHz 2 -	50 kHz 3.5 2.5	100 kHz 15 9	33 kHz 2 -	50 kHz 3.5 2.5	100 kHz 15 9	33 kHz 2.5 -	50 kHz 4.0 2.5	100 kHz 17 11
Linearity •7	Better than 99%								
Digitization	16 bit								
Vertical clock speed •8	8, 16, 32, 64 µs (software selectable)								

Dark Current •9

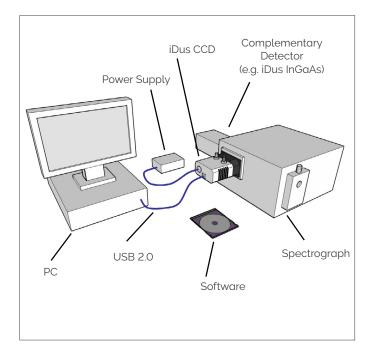


Quantum Efficiency Curves •10

25°C

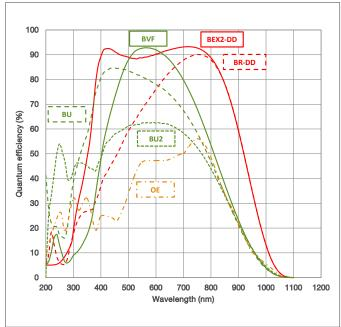


Typical Setup



Quantum Efficiency Curves •10

-100°0



Creating the Optimum Product for you



Step 1. Choose the cooling option



Description	Code
Standard cooling: (Air cooled: -55°C, Coolant recirculator: -65°C, Coolant chiller, coolant @ 10°C, 0.75 l/min: -70°C) (not a valid option with the Bx-DD model)	DV
Deep cooling: (Air cooled: -80°C, Coolant recirculator: -95°C, Coolant chiller, coolant @ 10°C, 0.75 l/min: -100°C)	DU

Step 2.	Choose the sensor type option				
31E	Description	Code			
CCD	Back Illuminated, Deep Depletion CCD with fringe suppression and extended range dual AR coating	BEX2- DD			
Sensor	Back Illuminated, Deep Depletion CCD with anti-fringing	BR-DD			
Туре	Back Illuminated CCD, Blue optimized AR coating for Spectroscopy	BU			
	Back Illuminated CCD, AR coated for optimized performance in the 250 nm region	BU2			
	Back Illuminated CCD, Vis-optimized & anti-fringing	BVF			
	Open Electrode CCD	OE			

Step 3. Select an alternative camera window



The standard window has been selected to satisfy most applications. However, other options are available. The alternative camera window code must be specified at time of ordering.

To view and select other window options please refer to the '<u>Camera Windows Supplementary Specification Sheet</u>' which gives the transmission characteristics, product codes and procedure for entering the order. Further detailed information on the windows can be found in the Technical note – '<u>Camera Windows: Optimizing for Different Spectral Regions</u>'.

Step 3. Select the required accessories and adapters



Accessories & Adapters

Description	Order Code
Coolant re-circulator for enhanced cooling performance	XW-RECR
Oasis 160 Ultra Compact Chiller Unit (tubing to be ordered separately)	ACC-XW-CHIL-160
6 mm tubing options for ACC-XW-CHIL-160 (2x2.5 m or 2x5 m lengths)	ACC-6MM-TUBING-2X2.5/ ACC-6MM-TUBING-2X5M
C-mount lens adaptor	ACC-LM-C
F-mount lens adaptor	ACC-LM-NIKON-F
Nikon F-mount lens adaptor with shutter	LMS-NIKON-F-NS25B
Shutter Driver for NS25B Bistable Shutter (not needed for Kymera/Shamrock spectrographs)	ACC-SD-VED24
Bistable Shutter, Standalone (<u>not</u> needed for Kymera/Shamrock spectrographs)	ACC-SHT-NS25B

Spectrograph Compatibility

The iDus series is fully compatible with Andor's Kymera and Shamrock spectrographs (163 - 750 nm focal lengths). Spectrograph mounting flanges and software control are available for a wide variety of 3rd party spectrographs including McPherson (including 1 m and greater focal length option), JY/Horiba (excluding USB models), PI/Acton, Chromex/Bruker, Oriel/Newport, Photon Design, Dongwoo, Bentham, Solar TII and others.

Step 4. Select the required software



Software

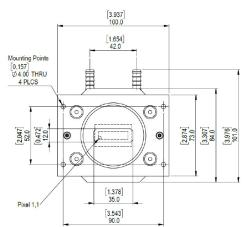
The iDus requires at least one of the following software options:

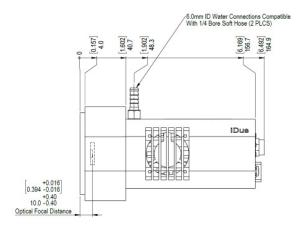
Solis for Spectroscopy A 32-bit and fully 64-bit enabled application for Windows (8, 8.1 and 10) offering rich functionality for data acquisition and processing. AndorBasic provides macro language control of data acquisition, processing, display and export. Control of Andor Kymera and Shamrock spectrographs and a very wide range of third party spectrographs is also available, see list in step 4 above.

Andor SDK A software development kit that allows you to control the Andor range of cameras from your own application. Available as 32/64-bit libraries for Windows (8, 8.1 and 10) and Linux. Compatible with C/C++, C#, Delphi, VB.NET, LabVIEW and Matlab.

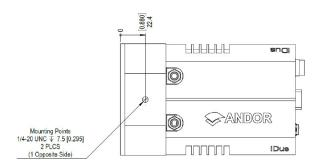
Product Drawings

Dimensions in mm [inches]





Mounting hole locations



Connecting to the iDus

Camera Control

Connector type: USB 2.0

TTL / Logic

Connector type: SMB, provided with SMB - BNC cable

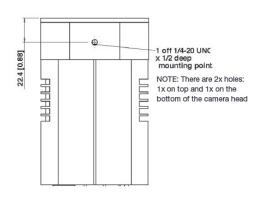
1 = Fire (Output), 2 = External Trigger (Input), 3 = Shutter (Output)

I²C connector

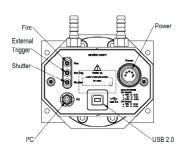
Compatible with Fischer SC102A054-130

1 = Shutter (TTL), 2 = I^2C Clock, 3 = I^2C Data, 4 = +5 V_{DC} , 5 = Ground

Minimum cable clearance required at rear of camera 90 mm



Rear connector panel



Weight: 2 kg [4 lb 8 oz]

Have you found what you are looking for?

Need narrower sensor? The <u>iDus 401</u> series is similar to the 420 series with 26.6×3.3 mm format and 1024×127 pixels.

Need to work further into the NIR? The <u>iDus InGaAs</u> series, with up to 1024 pixel linear array with transmission to 2.2 µm.

Need a faster or more sensitive CCD? The <u>Newton</u> series offers over 1,600 spectra per second and EM technology.

Need a customized version? Please contact us to discuss our Customer Special Request options.

The iDus series combines seamlessly with Andor's research grade Kymera and Shamrock Czerny-Turner spectrographs.





Our Cameras for Spectroscopy

Spectroscopy-based diagnostics in the fields of Material Science, Chemistry, Life Science or Fundamental Physics & Optics rely on the capture and analysis of optical and chemical signatures with a high degree of precision.

Andor's range of detectors offer a wide range of sensitivity, time-resolution and sensor formats to best suit specific experimental conditions from UV to SWIR, nanosecond to hours time resolution, high photon flux to single photon with super dynamic range and resolution.

High Sensitivity & Dynamic Range





- ✓ Long exposure
- ✓ High sensitivity UV-SWIR
- ✓ Large pixel well depths
- ✓ High resolution matrix

iDus CCD & InGaAs | Newton CCD & EM

ns to μs Time-Resolution



- ✓ Nanosecond gating
- ✓ High sensitivity down to single photon
- ✓ On-head DDG with ps accuracy

iStar CCD & sCMOS

kHz Spectral Rates





- ✓ µs to ms time-resolution
- ✓ High sensitivity down to single photon
- ✓ High resolution matrix

Newton CCD & EMCCD | iXon EMCCD |
Zyla sCMOS | Marana sCMOS

Extended Multi-fibre Spectroscopy





- ✓ Large area sensors
- ✓ Ultrafast sCMOS and EMCCD options
- ✓ High sensitivity down to single photon

iKon-M CCD | iXon EMCCD | Zyla sCMOS | Marana sCMOS | iStar CCD & sCMOS

Learn more about our detector range here.



Learn more about our spectrograph solutions here.



Order Today

Need more information? At Andor we are committed to finding the correct solution for you. With a dedicated team of technical advisors, we are able to offer you oneto-one guidance and technical support on all Andor products.

For a full listing of our local sales offices, please see: andor.com/contact

Our regional headquarters are:

Europe

Belfast, Northern Ireland Phone +44 (28) 9023 7126 Fax +44 (28) 9031 0792

North America

Concord, MA, USA Phone +1 (860) 290 9211 Fax +1 (860) 290 9566

Japan

Tokyo Phone +81 (3) 6732 8968 Fax +81 (3) 6732 8939

China

Beijing Phone +86 (10) 5884 7900 Fax +86 (10) 5884 7901



Footnotes: Specifications are subject to change without notice

- Assembled in a state-of-the-art facility, Andor's UltraVac™ vacuum process combines a permanent hermetic vacuum seal (no o-rings), with a stringent protocol and proprietary materials to minimize outgassing. Outgassing is the release of trapped gases that would otherwise degrade cooling performance and potentially cause sensor failure.
- 2. Figures are typical unless otherwise stated.
- Edge pixels may exhibit a partial response.
- Minimum temperatures listed are typical values with ambient temperature of 25°C.
- Based on a Horizontal Pixel Readout of 100 kHz and a vertical pixel shift of 8 µs. Due to the nature of the Open Electrode sensor, the minimum Vertical Shift Speed (VSS) available is 32 μ s, which will produce a lower maximum spectral rate compared to other models in the series.
- 6. Readout Noise is for the entire system. It is a combination of CCD readout noise and A/D noise. Measurement is for Single Pixel readout with the CCD at a temperature of -50 $^{\circ}$ C (Bx-DD models tested at -80 $^{\circ}$ C) and minimum exposure time under dark conditions.
 - Noise is measured at the highest available pre-amplifier gain for each speed.
- 7. Linearity is measured from a plot of counts vs exposure time under constant photon flux up to the saturation point of the system.
- Vertical speeds are software selectable. All sensors are designed to give optimum Charge Transfer Efficiency (CTE) at 16 µs vertical pixel shift (32 µs for Open Electrode model), some decrease in CTE may be observed at faster shift speeds.
- The graph shows typical dark current level as a function of temperature. The dark current measurement is
- averaged over the CCD area excluding any regions of blemishes.

 10.Quantum efficiency of the sensor as supplied by the sensor manufacturer.

Items shipped with your camera:

1x 2 m BNC - SMB conection cable 1x 3 m USB 2.0 cable Type A to Type B 1x Set of hex keys (7/64" & 3/32")

1x Power supply with mains cable

1x Electronic copy of user guides
1x Individual system performance booklet

1x Electronic copy of Solis software or SDK (if ordered)

Regulatory Compliance

Compliant with the requirements of the EU EMC and LVD Directives, compliant with the international EMC and safety standards IEC 61326-1 and IEC 61010-1.

Minimum Computer Requirements:

- 3.0 GHz single core or 2.4 GHz multi core processor
- . 2 GB RAM
- 100 MB free hard disc to install software (at least 1 GB recommended for data spooling)
- USB 2.0 High Speed Host Controller capable of sustained rate of 40 MB/s
- Windows (8, 8,1 and 10) or Linux









- Operating and Storage Conditions

 Operating Temperature: 0°C to 30°C
- ambient
 Relative Humidity: < 70% (non-condensing)
- Storage Temperature: -25°C to 50°C

Power Requirements

100 - 240 VAC, 50 - 60 Hz Power consumption: 42 W (max)













